
Quick Start Guide: How to Write an Engaging 2000-Word Article

Writing a 2000-word article can be a daunting task, but it doesn't have to be. By following these tips, you can write an engaging article that will keep your readers hooked from beginning to end.



How To Become More Sociable: Quick Start Guide ("How To" Books) by HTeBooks

★ ★ ★ ★ ★ 5 out of 5 : English Language File size : 746 KB Text-to-Speech : Enabled Enhanced typesetting: Enabled Word Wise : Enabled Print length : 29 pages : Enabled Lending Screen Reader : Supported



1. Choose a topic that you're passionate about

People can tell when you're passionate about a topic. If you're not excited about what you're writing about, it will show in your writing. Choose a topic that you're knowledgeable about and that you're eager to share with others.

2. Do your research

Before you start writing, take some time to do your research. Make sure you have a solid understanding of your topic. This will help you write an article that is both accurate and informative.

3. Create an outline

An outline will help you organize your thoughts and ideas. It will also help you stay on track as you write your article.

4. Write a strong

Your is your chance to grab your readers' attention and make them want to keep reading. Start with a hook that will pique their interest. Then, give them a brief overview of what your article is about.

5. Write engaging body paragraphs

The body of your article is where you will develop your topic in more detail. Each body paragraph should focus on a different aspect of your topic. Use evidence from your research to support your claims.

6. Write a strong

Your is your chance to wrap up your article and leave your readers with a lasting impression. Summarize your main points and restate your thesis statement. You can also end with a call to action.

7. Edit your work

Once you have finished writing your article, take some time to edit it. Check for any errors in grammar, spelling, and punctuation. You should also make sure that your article is well-organized and easy to read.

8. Get feedback from others

Once you have edited your work, ask someone else to read it. They can provide you with feedback on your writing style, organization, and clarity.

By following these tips, you can write an engaging 2000-word article that will inform and entertain your readers.

Here are some additional tips for writing a long-form article:

- Break up your article into smaller sections.
- Use headings and subheadings to make your article easy to skim.
- Use images and videos to break up the text and make your article more visually appealing.
- Use strong calls to action throughout your article.
- Promote your article on social media and other online channels.


Writing a 2000-word article can be a lot of work, but it's worth it. A well-written article can help you establish yourself as an expert in your field, generate leads for your business, and drive traffic to your website.

So, what are you waiting for? Start writing your next 2000-word article today!




How To Become More Sociable: Quick Start Guide ("How To" Books) by HTeBooks

★ ★ ★ ★ ★ 5 out of 5 Language : English File size : 746 KB Text-to-Speech : Enabled Enhanced typesetting: Enabled Word Wise : Enabled Print length : 29 pages : Enabled Lending Screen Reader : Supported



2nd Edition Revised And Expanded 2024: A Comprehensive English Course for Intermediate Learners

The 2nd Edition Revised And Expanded 2024 is a comprehensive English course designed for intermediate learners. It offers a thorough review of grammar and...



Dreaming of Ocean Cruising: A Voyage into Tranquility and Adventure

For those seeking a respite from the mundane and yearning for an extraordinary escape, ocean cruising beckons with its allure of serenity and adventure. It offers a unique...